

[Kumar* *et al.*, 5(9): September, 2016] ICTM Value: 3.00



ISSN: 2277-9655 Impact Factor: 4.116

INTERNATIONAL JOURNAL OF ENGINEERING SCIENCES & RESEARCH TECHNOLOGY

EFFECTS OF SURFACTANTS (NH4CL) BEHAVIORS ON NUCLEATE POOL BOILING OVER NICHROME WIRE

Raman Kumar, Reji Mathew

Mechanical Engineering Department, Mar athanasius college of engineering Kothamangalam, 686666 Kerala, india

DOI: 10.5281/zenodo.61608

ABSTRACT

The heat transfer in boiling can be enhanced byadding small amount of additive in fluid. Addition of small amount of additive in the fluid changes the physical behavior of the boiling phenomenon. Surfactant changes thermo-physical properties of the fluid. Experiments on pool boiling were carried in presence of the surfactant in pure water with an aim to enhance heat transfer in pool boiling by addition of surfactants. Ammonium Chloride (NH4Cl) is taken as test surfactant and added separately in water with varying concentration. The results of surfactant NH4Cl in pure water showed the heat transfer enhancement and above this range no enhancement was observed. Also the trend ofboiling curves in presence of this surfactant in the water, shiftedtowards the lower excess temperature side. Kinetics of vaporbubble in pool boiling phenomena for pure water with and without surfactant was observed in terms of bubble nucleation, growth and its departure.

KEYWORDS: Surfactant, Critical heat flux, Boiling.

INTRODUCTION

There is a general need to increase the heat transfer rate in pool boiling applications for saving the energy required to phase change. Energy crisis and global warming is forcing to exert more to save the energy from different applications. Hence the main motive here is to reduce the energy i.e. increase the heat transfer rate in pool boiling. Researchers found enhancement techniques in heat transfer for the boiling. The addition of surfactant as additive in the solution is the cost effective technique and simple to handle. Some of the researchers had conducted the experiments on pool boiling enhancement-using additives. As the technological trend of increasing speed and size reduction of components continues the ability to remove high heat fluxes is becoming an ever more critical area of research. In an attempt to resolve these issues several methods are being investigated.. Boiling heat transfer is used in various industrial processes and applications, such as power generation and electronics components. Enhancements in boiling heat transfer processes could make these previously industrial applications more efficient. Changing thermo physical properties of the boiling liquids and morphology of boiling surface are the two important methods to improve the boiling heat transfer performance.

Heat dissipation is rapidly becoming the limiting factor in the production of next generation electronic components, and is motivating a search for more efficient cooling mechanisms. Two-phase (boiling) heat transfer has been recognized as an effective method to dissipate high heat loads and extensive research has been conducted to further enhance boiling heat transfer.

EXPERIMENTAL APPARATUS AND PROCEDURES

The apparatus consists of a cylindrical glass container of diameter 200 mm and height 150 mm having thickness 3 mm housing the test heater and a heater coil for the initial heating of the water. The bulk heater is made up of Nichrome coil wounded around heater in between electrode. It is directly connected to the mains (Heater R1). The test heater (Nichrome wire of different diameter) is connected also to mains via a dimmerstat. An ammeter (0-30A, AC) is connected in series with test heater while a voltmeter (0-100V, AC) is connected across test heater to read the current and voltage, respectively. The glass container is kept on an iron stand which could be fixed on a platform. There is



[Kumar* *et al.*, 5(9): September, 2016] ICTM Value: 3.00

ISSN: 2277-9655 Impact Factor: 4.116

provision of illuminating the test heater wire with the help of a lamp projecting light from behind the container and the heater wire can be viewed through lens. The top of container is covered by cover with provision of two opening, one for thermocouple and other to maintain atmospheric pressure condition in test facility. K-Type Thermocouple (-99 to 999°C) used to measure instantaneous bulk temperature. Camera facility is provided which use to collect pictorial data of boiling process.



Figure 1.Experimental setup

This experimental set up is designed to study the pool boiling phenomenon up to critical heat flux point. The heat from the wire is slowly increased by gradually increasing applied voltage across the test wire and the change over from natural convection to nucleate boiling can be seen. The formation of bubbles and their growth in size and number can be visualized, followed by the vigorous bubble formation and their immediate carrying over to surface and ending thus in the breaking of the wire indicating the occurrence of critical heat flux point

2.1.Self re-wetting fluid preparation

In this work, nanofluids were prepared by the two-step method, dispersing dry nanoparticles into the base liquid followed by Ultrasonic stirring. Distilled water was used as the base liquid, and Al₂O₃ nanoparticles were used without the addition of additives. The Al₂O₃ nanoparticles were procured from Nano lab having 99% purity with an average size of 30-50 nm.

RANWAG A82/220/2×374215/2 microbalance was used to measure the appropriate quantity of nanoparticles, which were then dispersed in a beaker containing 250 ml of base fluid (distilled-deionized water) and stirred with a metal rod. This nanoparticle solution was then subjected to a half hour long ultrasonic bath using Toshiba ultrasonic homogenizer. The mixture is allowed to vibrate in sonicator for 15 min then it is stirred with metal rod and followed by next 15min sonication.

After sonication, 1.33gm/litre of ammonium chloride surfactant is added to the nanofluid. Then again by using the metal rod, the mixture is stirred.Following this, the 250ml of nanoparticle solution was then combined with an additional 1,250 ml of base fluid and 2 gram of ammonium chloride to make a total test fluid volume of 1.5 liters.

2.2.Pool boiling test procedures

The 1.5 liters of water were poured into the approximately 3 litter capacity test vessel. The vessel was then sealed and the valve above the test section was opened. Both the heaters are completely submerged in water. The thermocouple is inserted from top of the cover with arrangement provided. The heater coil R1 connected to the supply and test heater wire across the studs and checked the necessary electrical connections. Switch on the heater R1. Keep it on till you get the required bulk temperature of water in the container 50°C, 75°C as per required temperature. After reaching required temperature switch off the heater R1. Then switch on test heater with Nichrome wire heater R2. Gradually increased the voltage across it by slowly changing the variac from one position to the other and it is stopped at each position to observe the boiling phenomenon on wire and to take requisite data. Temperature, current readings are note

http://www.ijesrt.com © International Journal of Engineering Sciences & Research Technology



[Kumar* *et al.*, 5(9): September, 2016] ICTM Value: 3.00

ISSN: 2277-9655 Impact Factor: 4.116

down at different voltage. Then increased the voltage till wire breaks and carefully noted the voltage and current at that point. Repeated this experiment by changing the bulk temperature of water.Same procedure is repeated with bulk liquid as test fluid which is under suspended condition in base fluid due to sonication.

In this investigation, each test fluid mixture and de-ionized water pool boiling experiment was conducted twice. Before applying any voltage to the heater, the fluid level was marked on the glass container. Once the experiment started, vapor began to escape slowly. When the test fluid level dropped 2 mm below the initial fluid level de-ionized water was added through the rubber tubing in an effort to keep the test fluid concentration consistent.

RESULTS AND DISCUSSION

Pool boiling tests were performed with four different concentrations of Al_2O_3 nanofluid, 0.1 gram/liter, 0.2 gram/liter, 0.3 gram/liter and 0.4 gram/liter with 1.33gm/litre of ammonium chloride. In the present experimentations, two different diameters of Nichrome (80) wire were used, i.e. 36 gauge and 38 gauge. The main objectives are to investigate and compare the influence of surfactant on nucleate boiling heat transfer and CHF. All test fluid pool boiling tests were conducted at a temperature of $T_b=50^{\circ}C$ and $T_b=75^{\circ}C$.

3.1.CHF comparison

The figure represents comparison of CHF with different concentration of nanoparticle test fluid. It is clear from data that as test fluid concentration increases CHF also increases. The variation of CHF (q_{cr}) with respect to the mass fraction of surfactant can also be obtained, as shown in Figure.

3.1.1 CHF comparison of Surfactant NH₄Cl And Aluminum Oxide (Al₂O₃) -water with 38 SWG micro wire .

The fig 2. represent comparison of CHF with different concentration of nanofluid. It is clear from data that as nanoparticle concentration increases CHF also increases.

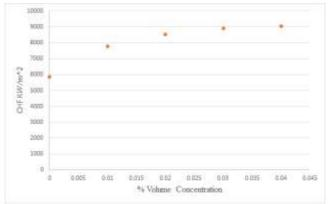


Figure 2. Comparison of CHF for different test fluids with 38 SWG microwire

3.1.2. CHF comparison of Surfactant NH₄Cl And Aluminum Oxide (Al₂O₃) -water with 36 SWG micro wire The fig 3. represent comparison of CHF with different concentration of nanofluid. It is clear from data that as nanoparticle concentration increases CHF also increases.



[Kumar* et al., 5(9): September, 2016] ICTM Value: 3.00



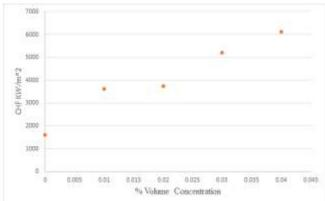


Figure 3. Comparison of CHF for different test fluids with 36 SWG microwire

3.2.Surface roughness

Wire heater surface roughness before pool boiling experiment is 1.93 µm. The wire sample which is used in test fluid pool boiling of 0.2 gram/liter Al2O3 and 1.33 gram/liter NH₄Cl concentration shows surface roughness 5.41 µm. Thus, surface roughness value of bare wire changes when it is used in pool boiling of nanofluid with surfactant. These results clearly indicates that in pool boiling of test fluids, nanoparticle deposits on heater surface forms a porous layer and causes surface roughness change of heater surface. Due to this porous layer trapping of liquid near heater surface takes place which leads to delay in occurrence of CHF.

Surface roughness could be significantly influenced by inclusion of NH₄Cl ,which can be seen from comparison of values of surface roughness, because the low concentration of self-rewetting fluid produces higher surface tension and thus attracts the nanoparticles onto the surface of heating wire. Because of this the surface gets more nanoparticle deposition which may leads to higher surface roughness value.

3.2.Nanoparticle deposition

While nanoparticles deposit on the smooth heating wire, it will extend the heat transfer area of the heated surface and provide more potential nucleation sites for bubble growth. Therefore, the heat transfer rates would be potentially enhanced.

The deposition morphologies on heating wires are characterized by scanning electronic microscopy (SEM) images after the boiling experiment.




Figure 4.Heater surface with 1500 magnification with de-ionized water & 0.02% test fluid

SEM data for micro wire shows surface changes after surfactant inclusion. Addition of surfactant increases the nucleation site density. Irregularity due to roughness allows bubble to leave heater surface more easily hence ability to wet the heater surface increases which leads to delaying CHF point.

© International Journal of Engineering Sciences & Research Technology



[Kumar* *et al.*, 5(9): September, 2016] ICTM Value: 3.00 CONCLUSION

ISSN: 2277-9655 Impact Factor: 4.116

It was observed that at CHF a localized hot spot develops and subsequently spreads over the entire thin-film heater which either damages the heater or increase temperature at heater liquid surface. Above investigation predicts CHF to increase monotonically with an aerial surface roughness parameter Rz, defined as the average roughness. The logic behind their argument is that surface roughness increases the effective length of the three-phase contact line, thereby increasing the capillary forces that help to prevent the boiling crisis by keeping the surface wetted with liquid. It is known that at heat fluxes close to CHF dry spots are continuously forming on the boiling surface and getting rewetted by the surrounding liquid.Under normal circumstances, the surrounding liquid moves in to rewet the surface under the influence of gravitational and capillary forces, and the dry spot disappears. However, at high heat fluxes the temperature in the interior of the dry spot may rise rapidly due to the incoming heat flux and the absence of evaporative/liquid convective cooling. Therefore, we hypothesize that the boiling crisis is triggered by the inability of the surrounding liquid to rewet a localized dry spot on the boiling surface because of a competition with high rates of evaporation precipitated by elevated temperatures in the interior of the dry spot.

ACKNOWLEDGEMENTS

First and foremost, I sincerely thank the 'God Almighty' for his grace for the successful and timely completion of the project.

I express my sincere gratitude and thanks to **Dr. Soosan George T**, our Principal and **Dr. Deviprasad Varma P.R**, Head of the Department, of Mechanical Engineering for providing the facilities and all the encouragement and support.

With deep sense of gratitude, I extend my earnest and sincere thanks to my guide **Prof. Reji Mathew**,

Department of Mechanical Engineering for his kind guidance and encouragement during this project work.

REFERENCES

- 1. Hetsroni G., Gurevich M., Mosyak A., Rozenblit R. and Segal Z,Boiling Enhancement with Environmentally Acceptable Surfactants, *Int. Jou.of Heat and Fluid Flow 25, 2004, pp. 841-848*
- 2. Hetsroni G., J.L. Zakin, Z. Lin, A. Mosyak, E.A. Pancallo and R. Rozenblit, the effect of surfactants on bubble growth, wall thermal patterns and heat transfer in pool boiling, *International Journal of Heat and Mass Transfer 44, pp. 485-497, 2001.*
- 3. Kotchaphakdee P., and. Williams M. C., Enhancement of Nucleate Pool Boiling with Polymeric Additives, *International Journal of Heat and Mass Transfer 13, pp. 835-848,1970.*
- 4. Klein D., Hetsroni G., & Mosyak G., Heat Transfer Characteristics of Water and APG Surfactant Solution in a Micro-Channel Heat Sink, *International Journal of Multiphase Flow 31, pp. 393-415, 2005.*
- 5. Urquiola Erwin & Fujita Yasunobu, Contact Angle Effects in Boiling Heat Transfer, Memoirs of the Faculty of Engineering, Kyushu University, Japan 62(1), pp. 55-65,2003.
- 6. Wen D.S., & Wang. B.X., Effects of Surface Wettability on Nucleate Pool BoilingHeat Transfer for Surfactant Solutions, *International Journal Heat and MassTransfer 45*, pp.1739-1747,2002.
- 7. A.T.Pise, A.R.Acharya, MominI.I., Effect of Surfactants on Boiling Phenomena, International Conference ExHFT-7, 28 June -03 July 2009, Krakow, Poland, June 2009.
- 8. S. C. Gupta and B. S. Varshney, International Journal of Heat and Mass Transfer, Vol. 23, 1980, p. 219.
- 9. A. A. Mahdi, Pool Boiling of Saturated Liquids, M.Sc. Thesis, University of Technology, Baghdad, 1983
- 10. Wu WT, Yang YM, MaaJR.Nucleate pool boiling Enhancement by means of surfactant additives, *Experimental Thermal and fluid science 1998, vol.18, pp.195–209*
- 11. Cheng L, Mewes D, Luke A.Boiling phenomena with surfactants and polymeric additives, *Int. J Heat Mass Transfer*, 2007, vol.50, pp.2744-2771
- 12. Incropera, Frank P. and Dewitt David P., Introduction to Heat Transfer, 4th edition John Wiley & Sons (2002) 560-563.
- 13. R.K.Rajput, Heat and Mass Transfer S. Chand, (2000) ISO 9001:2000